

# Glass undermount bathroom sink in Opaque Doe K-2741-G3

## **Features**

- Bowl-shaped basin in Doe with concentric ring styling
- No faucet holes; requires wall- or counter-mount faucet
- Glass material provides a strong durable surface that is easy to clean yet visually distinctive
- Fits in or within a standard size countertop and works with a variety of faucet styles
- The Whist sink is available in clear glass (Ice), translucent colors, and opaque colors



### Material

Glass

### Installation

Undermount

## Recommended Products/Accessories

K-7107 Decorative Drain K-7108 Decorative Drain K-7129 Drain K-9018 P-Trap K-23726 Drain treatment K-23723 Faucet cleaner

# **Included Components**

Additional Components: Hardware kit

drain gasket kit

# ADA CSA B651 OBC

Codes/Standards CSA B45.11/IAPMO Z401 ADA ICC/ANSI A117.1 CSA B651 OBC

# **KOHLER® One-Year Limited Warranty**

See website for detailed warranty information.

# **Available Colors/Finishes**

Color tiles intended for reference only.

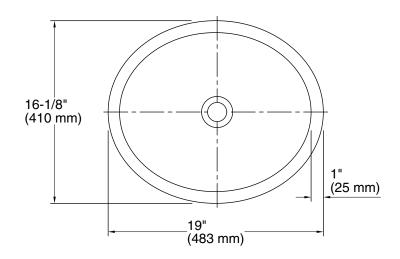
Color Code Description

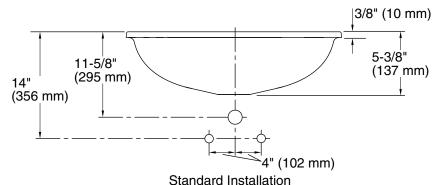
B11 Ice

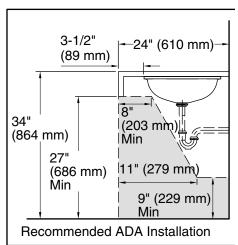


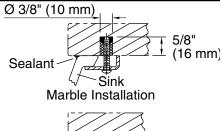


# Glass undermount bathroom sink in Opaque Doe K-2741-G3









Sealant Sink Wood Counter Installation

### **Technical Information**

All product dimensions are nominal.

Bowl configuration: Single Installation: Undermount

Length: 17-3/16" (437 mm) Bowl area:

Width: 14-3/16" (360 mm) Bowl depth: 4-3/4" (121 mm) Water depth: 4-3/4" (121 mm)

1-3/4" (44 mm) Drain hole:

Template: 1151011-7, required, included

## **Notes**

Install this product according to the installation instructions.

Product does not have an overflow.

NOTICE: Countertop manufacturer or cutter must use the cut-out template provided with the product, or a current one provided by Kohler Co. (call 1-800-4-KOHLER). Kohler Co. is not responsible for cutout errors when the incorrect

cut-out template is used.

ADA, OBC, CSA B651 compliant when installed to the specific requirements of these regulations.

